



Credo, Carver, Charisma and Centurion Daily represent the broad luxury segment at Concorde.

Each of these series sets standards in terms of design, technology and comfort and serves a role model in its respective class across the industry. The expressive styling lends the vehicles an unmistakable appearance that clearly identifies them as Concorde.

They are all true to our motto "We are passionate about motorhomes" and are produced as handcrafted masterpieces by a dedicated staff with passion, enthusiasm and commitment on the basis of engineering expertise, design creativity and precision in production.

"WE ARE PASSIONATE ABOUT MOTORHOMES" FOR THE PAST 40 YEARS



Today's Concorde Reisemobile GmbH has its roots in the year 1981 and is one of the pioneers of German motorhome construction. Concorde has been based in Aschbach for 28 years and, thanks to a committed management team that has experience in the industry, has developed there into an attractive location with a highly modern motorhome production facility.

Each year, approximately 400 exclusive motorhomes are manufactured here using a precisely balanced combination of individual craftsmanship and high precision. Production takes place using a precisely balanced combination of individual craftsmanship and high precision and – in part computer-controlled technology.

Also referred to as "land yachts", these vehicles are absolute premium products full of innovation, precision and passion.







CONTENTS

REFINED FEATURES PASSION

LINER

INTERIOR SERIES HIGHLIGHTS FLOOR PLAN

CENTURION MB ATEGO

INTERIOR SERIES HIGHLIGHTS FLOOR PLAN

CENTURION MB ACTROS

INTERIOR SERIES HIGHLIGHTS FLOOR PLAN

LINER — PREMIUM LUXURY ACROSS THE ENTIRE LINE



Concorde Liners are in a class of their own. Exceptional high-end furnishings and maximum use of space are perfectly combined with one another here.

This class is paired with impressive mass. Based on the Mercedes Atego with 299 hp or the Mercedes Actros with 324 hp, this premium vehicle, with a gross vehicle weight of more than 12 tonnes, a length of up to 11.50 m and width of nearly 2.50 meters, moves majestically along roads and through the countryside.









LIVING ENVIRONMENT AND KITCHEN STUDIO

Liners are characterized by stylistically confident furnishings and features. The finest materials and best workmanship as well as a model-dependent and individually selectable furnishings give personal and exclusive taste free rein. A special flooring in yacht-style look and with best ratings for walking comfort round out the tasteful ensemble.

The U-shaped kitchen impresses with typical, high-quality household kitchen appliances, very spacious cabinets and drawers as well as generous work surfaces. In addition to an optimally balanced functionality, attention is also given here to an exclusive design.


Learn about the large selection of furniture front panels and seating group variants with their leathers and fabrics.



WELLNESS OASIS AND RELAXATION CENTRE

The bathroom with 5-star ambience. Tastefully furnished with spacious feeling. High-quality stainless-steel fittings and sink made of artificial stone convey an exclusive wellness atmosphere.

The bedroom as a centre of relaxation. In the generously dimensioned rear bedroom, the high-quality Concorde sleeping system with comfortable cold-foam mattress and stable spring base ensures maximum comfort. The substantial dimensions of the queen-size bed or twin-bed variant create a feeling of total relaxation. This is true for the optional pull-down bed as well.





THE SERIES

Light creates atmosphere. Indirect lighting in the canopy illuminates the furniture and makes the wood shine, even at floor level thanks to the dimmable LED lighting in the skirting boards.



The multifunctional adjustable hot water heating system creates three different warm areas which can be heated separately from each other. By means of a thermostatic valve, the temperature of the living room, wellness area and sleeping space can be independently controlled. The two-circuit underfloor heating enables separate control of living room and bathroom.





HIGHLIGHTS

The active dashboard surrounds the driver with ergonomic curves. The monitors positioned on either side of the steering wheel are easily visible and the function switches and levers are within optimum reach.





The emergency brake assistant and the lane departure warning system provided as standard ensure your safety. The radar system of the emergency brake assistant detects obstacles and intervenes if there is no driver activity. The camera of the lane departure warning system helps the driver stay in lane.



Here you can see all highlights of the Liner series.



LINER 940 LSI

BASIC VEHICLE

CHASSIS TYPE

ENGINE (Euro VI e)

ENGINE CAPACITY

OUTPUT

TORQUE

OVERALL LENGTH (mm)

OVERALL WIDTH (mm)

OVERALL HEIGHT (mm)

WHEEL BASE (mm)

MAXIMUM TECHNICALLY-AUTHORISED

GROSS VEHICLE WEIGHT (kg)

MASS IN RUNNING ORDER (kg)

PAYLOAD (kg)

TRAILER LOAD BRAKED (kg)

SEATS WITH THREE-POINT SEATBELT

MB Atego

1230 L

6-cylinder

7,7 |

220 kW (299 hp)

1200 Nm

9485

2480

3780

4760

11990

8840

3150

3000

3 / 4 / 4 / 5





LINER 945 LSI

MB Atego

1230 L

6-cylinder

7,7 |

220 kW (299 hp)

1200 Nm

9485

2480

3780

4760

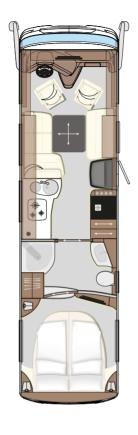
11990

8840

3150

3000

3 / 4 / 4 / 5



LINER 940 MI

MB Atego

1230 L

6-cylinder

7,7 |

220 kW (299 hp)

1200 Nm

9485

2480

3780

4760

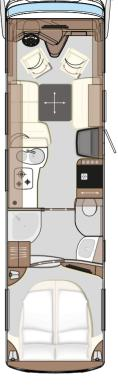
11990

8840

3150

3000

3 | 4 | 4 | 5



LINER 945 MI

MB Atego

1230 L

6-cylinder

7,7 |

220 kW (299 hp)

1200 Nm

9485

2480

3780

4760

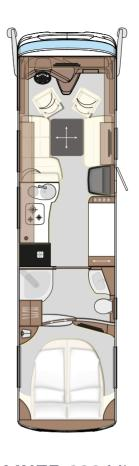
11990

8840

3150

3000

3 / 4 / 4 / 5



LINER 996 MI

BASIC VEHICLE

CHASSIS TYPE

ENGINE (Euro VI e)

ENGINE CAPACITY

OUTPUT

TORQUE

OVERALL LENGTH (mm)

OVERALL WIDTH (mm)

OVERALL HEIGHT (mm)

WHEEL BASE (mm)

MAXIMUM TECHNICALLY-AUTHORISED

GROSS VEHICLE WEIGHT (kg)

MASS IN RUNNING ORDER (kg)

PAYLOAD (kg)

TRAILER LOAD BRAKED (kg)

SEATS WITH THREE-POINT SEATBELT

MB Atego

1230 L

6-cylinder

7,7 |

220 kW (299 hp)

1200 Nm

9985

2480

37805060

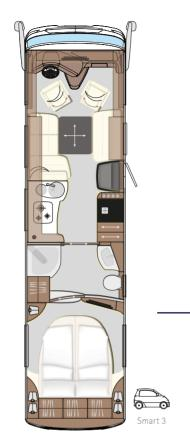
11990

9140

2850

3000

3 / 4 / 4



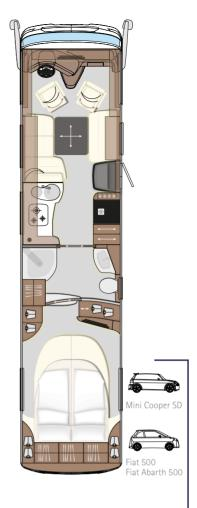
LINER 990 GI

MB Atego	MB Actros
1230 L	1832 L
6-cylinder	6-cylinder
7,7	10,7
220 kW (299 hp)	240 kW (324 hp)
1200 Nm	1700 Nm
9985	10065
2480	2480
3780	3850
5060	5200
11990	18000
9230	11740
2760	6260
3000	3500
3 / 4 / 4 / 5	3 / 4 / 4 / 5



LINER 995 GI

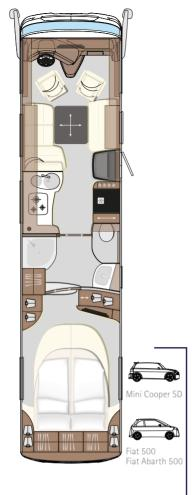
MB Atego	MB Actros
1230 L	1832 L
6-cylinder	6-cylinder
7,7	10,7
220 kW (299 hp)	240 kW (324 hp)
1200 Nm	1700 Nm
9985	10065
2480	2480
3780	3850
5060	5200
11990	18000
9230	11740
2760	6260
3000	3500
3 / 4 / 4 / 5	3 / 4 / 4 / 5



LINER 1090 GI

MB Atego	MB Actros
1230 L	1832 L
6-cylinder	6-cylinder
7,7	10,7
220 kW (299 hp)	240 kW (324 hp)
1200 Nm	1700 Nm
10985	11065
2480	2480
3780	3850
5660	5800
15000	18000
9440	11950
5560	6050
3000	3500
3 / 4 / 4 / 5	3 / 4 / 4 / 5

BASIC VEHICLE CHASSIS TYPE ENGINE (Euro VI e) ENGINE CAPACITY OUTPUT TORQUE OVERALL LENGTH (mm) OVERALL WIDTH (mm) OVERALL HEIGHT (mm) WHEEL BASE (mm) MAXIMUM TECHNICALLY-AUTHORISED GROSS VEHICLE WEIGHT (kg) MASS IN RUNNING ORDER (kg) PAYLOAD (kg) TRAILER LOAD BRAKED (kg) SEATS WITH THREE-POINT SEATBELT



LINER 1095 GI

MB Atego	MB Actros
1230 L	1832 L
6-cylinder	6-cylinder
7,7	10,7
220 kW (299 hp)	240 kW (324 hp)
1200 Nm	1700 Nm
10985	11065
2480	2480
3780	3850
5660	5800
15000	18000
9440	11950
5560	6050
3000	3500
3 / 4 / 4 / 5	3 / 4 / 4 / 5



Multivariable garage for passenger cars up to 4.30 m in length and a maximum weight of 1,400 kg. Individual check necessary.

LINER 1090 GIO

MB Atego	MB Actros
1230 L	1832 L
6-cylinder	6-cylinder
7,7	10,7
220 kW (299 hp)	240 kW (324 hp)
1200 Nm	1700 Nm
10985	11065
2480	2480
3780	3850
5660	5800
15000	18000
9250	11760
5750	6240
3000	3500
3 / 4 / 4 / 5	3 / 4 / 4 / 5





CENTURION ON MERCEDES-BENZ ATEGO



Depending on the model, these premium motorhomes can tip the scales at up to 15 tonnes. Thanks to the integrated garage and with a suitable second vehicle, a high level of flexibility and logistical freedom are retained.

Exclusive interior design and innovative functions with modern technology fully justify the term "mobile luxury".



LIVING AREA COMFORT SEATING GROUP

The unbelievable living comfort with its luxurious materials and top craftsmanship defies description. You need to see, feel and experience the quality and atmosphere in person.











WELLNESS IN A CLASS OF ITS OWN

Bathed in light, equipped with a large, pleasantly shaped washbasin, unique rain forest shower and ample storage and cabinet space, the bathroom leaves nothing to be desired.

The bed chamber deserves its name. Impressive furnishing design, elegant canopies with indirect air conditioning and lavish bed dimensions are truly dreamlike.



THE SERIES

The multifunctional adjustable hot water heating system creates three different warm areas which can be heated separately from each other. By means of a thermostatic valve, the temperature of the living room, wellness area and sleeping space can be independently controlled. The two-circuit underfloor heating enables separate control of living room and bathroom.



With the Atego, the transmission protrudes slightly upwards above chassis. Thanks to the auxiliary frame, "floor one" floats above the chassis and does not collide with the transmission. This results in a flat "basement" in the double floor – a storage compartment in front of the entry door.





HIGHLIGHTS



One big comfort feature is effective engine noise insulation. Silent blocks decouple the driver's cab platform from the chassis. The engine is equipped with a lateral damping package and a complex Concorde sound insulation membrane system (three mass spring system) located below the floor of the driver's cab – for whisper-quiet travel.

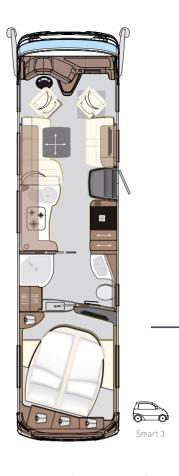


The draped bus flaps with PU insulation deserve special attention.

Both the electric locks with sensitive unlocking function and the gas pressure absorber are in the protected area of the double floor.



Here you can see all highlights of the Centurion Atego series.



CENTURION 990 GI

MB Atego

1530 L

6-cylinder

7,7 |

220 kW (299 hp)

1200 Nm

9985

2480

3780

5060

15000

9370

5630

3000

3 / 4 / 4 / 5

BASIC VEHICLE

CHASSIS TYPE

ENGINE (Euro VI e)

ENGINE CAPACITY

OUTPUT

TORQUE

OVERALL LENGTH (mm)

OVERALL WIDTH (mm)

OVERALL HEIGHT (mm)

WHEEL BASE (mm)

MAXIMUM TECHNICALLY-AUTHORISED

GROSS VEHICLE WEIGHT (kg)

MASS IN RUNNING ORDER (kg)

PAYLOAD (kg)

TRAILER LOAD BRAKED (kg)

SEATS WITH THREE-POINT SEATBELT







THE MOBILE DREAM CASTLE



The absolute high-end motorhome is called Centurion. These vehicles, as partially integrated or integrated version, combine everything that deserves the label of luxury and are the result of years of successful experience and development.


Comfort on the highest level, technology at the highest standards, innovation in all areas and unique design and styling merit the title: dream castle.



LUXURY AND COMFORT – THE MOBILE LIVING EXPERIENCE

The living area with Havanna lounge and recliner chair, exclusive leather upholstery, practical table construction and multimedia equipment meets the highest standards.

Adjacent, and in the same style and of a similarly high standard, is the kitchen. Breathtaking styling, optimum space and comfort features similar to what you would find at home once again leave nothing to be desired.











AN ELDORADO FOR WELL-BEING AND TRANQUILLITY

The ambience of the Centurion bathroom is nearly indescribable. Generous floor plan with unbelievable storage space, unique rainforest shower, comfortable toilet and a functional washbasin are perfectly presented visually by large mirror surfaces and LED spots, creating a distinctive spatial impression.

The sleeping area is a fairytale oasis of tranquillity. The ensemble of designer furniture, perfect room illumination and a queen-size bed with respectable outer dimensions as well as perfect relaxation quality thanks to optimum mattress selection deserve the label of dreamlike.



THE SERIES

Concorde lift-up system not only a technical highlight. This rear garage door is raised hydraulically.





The hydraulic cylinders of the lift prop system are mounted on load-bearing outriggers which increase the span by approx. 90 cm and thus ensure a more stable stand.



HIGHLIGHTS



The technical masterpiece expands the living area and kitchen at the touch of a button, creating a room divider and a "star-worthy" workplace thanks to the extendable worktop. The Havana lounge with relax function is a novelty and brings unimagined relaxation and comfort to the motorhome.



An aluminium frame in the Centurion's double floor ensures an extremely stable "basement construction" by connecting the auxiliary frame with the living area floor, creating a solid box. This clever construction means that furniture and wall constructions remain firmly connected in the long run.



Here you can see all highlights of the Centurion Actros series.



CENTURION 990 MI

BASIC VEHICLE

CHASSIS TYPE

ENGINE (Euro VI e)

ENGINE CAPACITY

OUTPUT

TORQUE

OVERALL LENGTH (mm)

OVERALL WIDTH (mm)

OVERALL HEIGHT (mm)

WHEEL BASE (mm)

MAXIMUM TECHNICALLY-AUTHORISED

GROSS VEHICLE WEIGHT (kg)

MASS IN RUNNING ORDER (kg)

PAYLOAD (kg)

TRAILER LOAD BRAKED (kg)

SEATS WITH THREE-POINT SEATBELT

Mercedes Actros

1840 L (22,5")

6 cylinder

10,7 l

290 kW (395 hp)

1900 Nm

10000

2500

3850

5500

18000

14016

3984

3500

3 / 4



CENTURION 990 MT

Mercedes Actros

1840 L (22,5")

6 cylinder

10,7 |

290 kW (395 hp)

1900 Nm

9960

2500

3850

5500

18000

14236

3764

3500

3





CENTURION 1100 GSI

Mercedes Actros

1840 L (22,5")

6 cylinder

10,7 |

290 kW (395 hp)

1900 Nm

11130

2500

3850

5500

18000

14786

3214

3500



CENTURION 1160 GSI

BASIC VEHICLE

CHASSIS TYPE

ENGINE (Euro VI e)

ENGINE CAPACITY

OUTPUT

TORQUE

OVERALL LENGTH (mm)

OVERALL WIDTH (mm)

OVERALL HEIGHT (mm)

WHEEL BASE (mm)

MAXIMUM TECHNICALLY-AUTHORISED

GROSS VEHICLE WEIGHT (kg)

MASS IN RUNNING ORDER (kg)

PAYLOAD (kg)

TRAILER LOAD BRAKED (kg)

SEATS WITH THREE-POINT SEATBELT

Mercedes Actros

1840 L (22,5")

6 cylinder

10,7 l

290 kW (395 hp)

1900 Nm

11730

2500

3850

5800

18000

15146

2854

3500





CENTURION 1165 GSI

Mercedes Actros

1840 L (22,5")

6 cylinder

10,7 |

290 kW (395 hp)

1900 Nm

11730

2500

3850

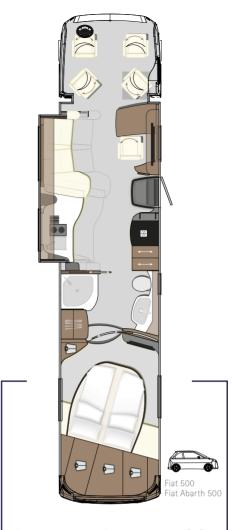
5800

18000

15146

2854

3500



CENTURION 1200 GST

BASIC VEHICLE

CHASSIS TYPE

ENGINE (Euro VI e)

ENGINE CAPACITY

OUTPUT

TORQUE

OVERALL LENGTH (mm)

OVERALL WIDTH (mm)

OVERALL HEIGHT (mm)

WHEEL BASE (mm)

MAXIMUM TECHNICALLY-AUTHORISED

GROSS VEHICLE WEIGHT (kg)

MASS IN RUNNING ORDER (kg)

PAYLOAD (kg)

TRAILER LOAD BRAKED (kg)

SEATS WITH THREE-POINT SEATBELT

Mercedes Actros

2540 L (22,5")

6 cylinder

10,7 l

290 kW (395 hp)

1900 Nm

12000

2500

3850

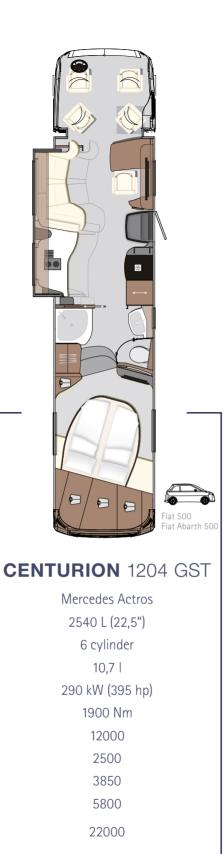
5800

22000

16586

5414

3000



16586

5414

3000







REFINED



FEATURES



SIMPLY INGENIOUS

CABIN CON-STRUCTION



WE ARE PASSIONATE ABOUT MOTORHOMES.

Concorde is committed to thinking like a manufacturer. We manufacture motorhomes of the highest quality for the highest demands. Every vehicle is unique, an individual masterpiece, classically hand-crafted by a traditional Franconian company, with unwavering passion, enthusiasm and inspiration. Because a passion for motorhomes is what unites the people at Concorde. And it is that which unites us with you.











Concorde

REISEMOBILE AUS LEIDENSCHAFT

Concorde Reisemobile GmbH
Concorde-Straße 2-4 · D-96132 Schlüsselfeld-Aschbach (Germany)
Phone +49 (0) 9555 9225-0 · Fax +49 (0) 9555 9225-44
Internet: www.concorde.eu · E-mail: info@concorde.eu

All information and figures apply for Concorde motorhomes from model year 2023. Model programmes, technical data and equipment features can differ from country to country. The design is based on StVO (German Road Traffic Act) and StVZO (German Road Traffic Licensing Regulations). We reserve the right to make changes, even without advance notice. Your Concorde dealer would be happy to give you current information. Please note that vehicles with special equipment are pictured which can deviate from the scope of delivery and standard equipment.