





FIND OUT MORE SWIFTGROUP.CO.UK



















BROCHURE OF FIND A SWIFT-TALK.CO.UK PRODUCT VIDEOS SWIFTTV.CO.UK FIND US ON SOCIAL NETWORKS

This brochure does not constitute an offer by Swift Group Limited (Swift). Swift reserves the right to alter specifications and prices at any time as materials and conditions demand. Distributors and dealers sell Swift products on their own account and not as agents of Swift. Accordingly, they have no authority to bind Swift or to make any representation or undertaking whatsoever on behalf of Swift. All props are for photographic purposes only and are not included in the specification. Issued September 2014.

PART OF THE SWIFT GROUP

Cottingham · East Yorkshire · United Kingdom



Powered by the greener and more fuel efficient Euro 5+ Engine

WWW.**SWIFTGROUP**.CO.UK









TECHNICAL INNOVATION

A SMART MOVE WITH MODERN CONSTRUCTION

As the UK's leading leisure vehicle manufacturer, the Swift Group undertakes what is probably the most extensive research and testing program in the industry and we are constantly looking at new and better ways to construct our products. SMART is our intelligent construction system and it is now being introduced across our entire range of coachbuilt motorhomes.

SMART is based on proven technology and provides a Strong timber-less body with Modern desirable looks and an Aerodynamic shape that is highly Resilient to moisture, all wrapped up in a motorhome that has undergone comprehensive Testing.

Carefully developed, the system was only introduced once we were satisfied that it was truly fit for purpose.

Computer numerically controlled (CNC) cutting is used in the manufacturing process to provide accuracy and consistency time after time, to produce a high quality engineered product designed to give you a lifetime of SMILES..

For more details see www.swifttv.co.uk or www.swiftgroup.co.uk



We continue to lead the way in Aerodynamics using Computational Fluid Dynamics to help shape the bodyshell for better fuel consumption.

RESILIENT

All fixing are made into the 'PURe' material to a pre-defined depth. 'PURe' is totally impervious to water and has no veins. This means there is no passage for water from the outer skin to the inner wallboard, making the caravan highly Resilient to moisture.

THULE

TESTED

Extensive safety and durability Testing at the Millbrook track, cold chamber Testing down to minus 15°C and sled crash Testing puts prototypes through conditions most products will never have to experience in a life time; all part of the Swift Ethos to deliver the best products to you.

4




The SMART construction system uses Modern materials and has also been developed to ensure the exterior profiles maintain the Modern desirable looks our motorhomes are renowned for.



STRONG

The Strong timberless body frame uses 'PURe', a tough, hard polyurethane based to water and has been proven through use.













Bessacarr is renowned for classic styling and luxury specification.

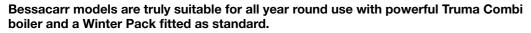
The new 'Aralie Sen' woodgrain with smoked oak inserts to the gloss upper locker doors combined with rich dark brown and cream soft furnishings gives a 'boutique hotel' feel to the interior.

Exclusive to Swift Group and designed to give you the ultimate nights sleep, an exclusive Duvalay Duvalite mattress, with lightweight memory fibre technology comes fitted in all fixed bed models.

The new cab comes with captain's style seats and a radio with bluetooth phone connection, handy storage area and USB charging port.







New luxury touches include cab mirror covers, reversing camera, awning, walnut dash trim, omnivent, vanity mirror lighting, robe lighting and map pockets/wall pads; all fitted as standard.

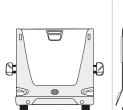
A wide choice of seating layouts combine with well equipped kitchens and washrooms and low energy lighting throughout with dimmable spotlights lets you set the mood.

All models are powered by the Fiat 2.3 litre, 130bhp Euro 5+ turbo diesel with a 6-speed gearbox and automatic option. The keenly priced Lux pack adds cab air-conditioning, cruise control and a Status 550 TV aerial.









Drop Down Bed

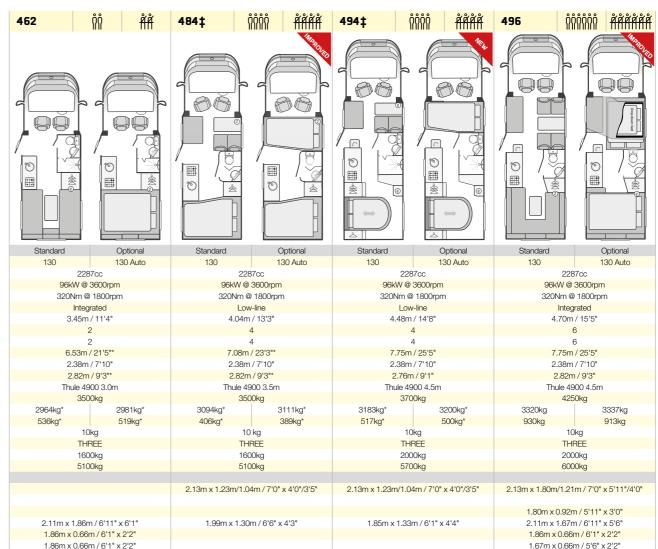
412



1.88m x 1.24m / 6'2" x 4'1"

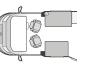
åååå

OO



‡ NEW Optional 'Lounge' spec

The front travelling dinette can be replaced with a parallel front lounge in the 454, 484 and 494:



Belted seats	- 2
Berths	- 2
MTPLM 454	- 150kg
MTPLM 494	- 200kg

All other specification as table

Notes

- The Maximum User Payload includes: conventional load (this is the allowance for passengers)
- b) essential habitation equipment (items and fluids required for safe and proper functioning of habitation equipment)
- c) optional equipment (items available from the manufacturer over and above the standard specification)
- d) personal effects (those items not covered by the above)
- The Mass in Running Order is the mass of the unladen vehicle including a 75kg allowance for the driver plus engine coolants and 90% of the fuel tank and 100% gas capacity.
- The MRO is calculated with the fresh water tank empty. If you travel with water in the fresh water tank then the payload will reduce accordingly.
- Please take care to ensure that you have allowed for the masses of all items you intend to carry in the motor caravan,
- e.g. passengers, optional equipment, essential habitation equipment and personal effects, such as clothing, food, pets, bicycles, sailboards, sports equipment etc.
- Warning under no circumstances should the maximum technical permissible laden mass of this motor caravan be exceeded.

* Estimated

1.95m x 1.30m / 6'5" x 4'3"

** For optional roof ladder add 125mm to length and 40mm to low-line height.



BESSACARR FFATURES

Chassis-Cab

- New Generation Fiat chassis cab
- New LED davtime running lights
- New Stylish black bezel to headlight and black front grill
- · New Stylish black skid plate
- Fiat Euro 5+ 130bhp, 2.3 litre engine
- . New Dashboard design with fully integrated factory-fit Radio/MP3 player with Bluetooth, switch-off timing adjustable up to 3 hours and mirror antenna for better reception
- Cab battery isolation switch to prevent discharge in storage
- Driver and passenger airbags
- · Concertina windscreen blind and side window blinds
- New White cab wing mirror covers
- . New Walnut & silver effect dash kit
- Cab carpet (removable)
- · Uprated front suspension with higher ride height and comfortable handling
- . New Captains chairs with twin armrests and integrated headrest
- Driver and passenger seats with:
- Swivels (Except 462 and 496)
- Position, height and rake adjustment (No height adjustment on passenger seat in 462 and 496)
- Two armrests
- Fully upholstered covers
- Base surrounds
- · ABS brakes
- EBD (electronic brake force distribution)
- · Immobiliser with rolling code
- Variable power steering
- · Key fob operated remote central locking of cab doors and entrance door
- · Electric operated and tinted cab windows
- Electrically adjusted and heated wing mirrors fitted with direction indicators
- Headlamp height adjustment
- · Adjustable steering wheel position
- . New Central cup holder with slot for full width tablet and wall pocket for smart phone with USB port for charging
- Two DIN sockets
- Thatcham (category 7) approved TRACKER Retrieve fitted as standard

Body and Exterior equipment

- European Whole Vehicle Type Approval ensures compliance with strict weight, dimensions and safety
- New SMART construction with strong, moisture productions 'PURe' Polyurethane timberless framed body shell

- · 32mm 'sandwich' walls with HD polystyrene insulation core
- 32mm 'sandwich' roof with HD polystyrene insulation core
- . 70mm 'sandwich' floor with Styrofoam insulation core
- New Streamlined low profile look with wider, lower body shell
- New GRP pod with large panoramic opening sunroof (Motorised in integrated models - 424, 462 and 496)
- New Front marker lights
- New Seitz C8 flush fitting windows
- Five low-line models with a sleek low-line profile housing smart moulded facia for the sunroof with side pockets
- . Three integrated models with new curved roofline 424 and 496 models have **New** electronically operated bed with three positions
- High-level for storage in roofline
- Mid-level to allow sleeping underneath
- Low-level for easy bed makeup and access
- One-piece, 5000 Series marine grade aluminium sidewalls finished in white
- New Full GRP rear panel linking into the curved roofline
- New Exclusive LED rear light clusters
- Fixing points for rear-mounted cycle rack
- External white gloss corner cappings
- New Dynamic graphics coordinated with white cab
- White extruded skirts and full GRP rear panel
- · Gloss white finished front bumper . New 16" wheels with full wheel trims
- Al -KO low line AMC long wheel base chassis for
- 494 & 496
- Low energy LED exterior light
- High-level brake light
- · Seitz high specification entrance door with secure 2-point locking, window, integral flyscreen, door retainer and bin
- Single key for all habitation doors
- · Stepwell with light for easy access
- Service door for underseat/bed storage van specific (412, 442, 454, 462, 484 & 496)
- Large exterior access door (424 and 484)
- New provision for 2 x 13kg gas bottles (2 x 7kg in 424) with fitted butane/propane regulator and propane hose
- Low level ventilation positioned to reduce road noise
- Heavy duty rear chassis members ready for optional towbar Spare wheel on under slung carrier
- New Reversing camera
- . New Recessed full length roll out awning

Living Area

- New 'Aruba' soft furnishing scheme with two scatter
- · New Upholstered map/wall pocket
- New 'Aralie Sen' woodgrain with contemporary colouring and high gloss smoked oak inlays
- New Gloss upper locker doors
- New Chrome effect handles throughout
- Push-button locks on overhead locker doors · Swift Group 'spaceframe' locker construction
- Exclusive 'Duvalay Duvalite' fixed bed mattress with lightweight memory fibre technology - hypoallergenic, excellent pressure relief, dustmite resistant and 100% recvclable
- New Robe lighting
- · Lounge seat and bed tops with gas spring hinge supports for easy access
- Cassette flyscreens and roller blinds on all windows · Concertina action door flyscreen
- Sectioned removable carpets for flexibility
- . French Oak effect, high impact, scratch resistant
- Lap and diagonal seat belts on all designated passenger
- Ergonomically shaped rear travelling seats in 494, 454, 464, 484, 424 & 496 with safety frame supports
- New Electrically operated lift-up bed above garage in 484 for easy access and creation of extra garage space
- · Bed mattresses and lounge bench seat cushions supported by beech slats for extra comfort
- · Seat backrest ventilation boards · Dedicated storage locations for all tables
- Midi-Heki skylight with flynet and adjustable blind (except) 412, 424, 442 & 454)
- Multi-directional clear rooflight with pleated flyscreen and
- Domestic style mortice locks on washroom doors
- Smoke alarm
- Carbon monoxide alarm

Kitchen

- Dometic 8-Series, 96 or 112 litre automatic energy selection fridge with removable freezer compartment (New 138 litre Dometic slimline fridge for 424)
- New Style Aspire Mk 2 full oven, designed for motorhome use with improved noise reduction, separate grill and dual fuel hob with 800W electric hot plate. electronic ignition and flame failure protection
- · Built-in microwave oven with digital controls New Omnivent, three speed, two way roof fan
- (except 424) controls for: . Granite-look GRP kitchen sink and removable drainer
- with dedicated storage
- . New Vector chrome effect mixer tap
- · Acrylic splash back with LED lighting
- Food grade nylon chopping board with dedicated storage

Washroom

- New Vector chrome effect mixer tap
- Separate lined shower cubicle (except 484 & 496 where folding doors create dry area for toilet, towels etc.)
- Ecocamel shower hose and head uses less water while giving a powerful shower (except 484 & 496)
- · 32mm thick entrance door with domestic style mortice lock and handle
- Lower vanity cupboard with built-in washbasin
- Thetford C260 cassette toilet with electric flush and 18 litre wheeled tank (Thetford C402 Bench seat toilet on 484 and 496)
- Mini LED Down lights
- New Bathroom mirror lighting (except 484 & 496)
- Multi-directional rooflight with pleated flyscreen and blind

Heating and Plumbing

- . Grade 3 classification (EN 1646-1) for heating and thermal insulation (for sub-zero ambient temperatures)
- Dual fuel heating with Truma Combi 6 1.8kW electric/6kW gas/5.8kW combined with new digital control (Truma Combi 4 1.8kW electric/4kW gas/3.8kW combined on 412 & 424)
- . Truma 'Crash sensing Mono' regulator for en-route use of heating and water heating
- . 90 litre under-floor, insulated fresh water tank with level sensor (94 litre 462)
- · Pressurised fresh water system with self-priming pump 68 litre waste water tank with level sensor (60 litre 462, 50 litre 424)
- Butane/propane regulator and connection hose for propane 12V exterior power point for pump filling of water tank
- Winter Pack fitted as standard with:
- Fresh and waste water tank heaters - Under floor Waste pipe insulation
- Fridge vent covers

(pump not supplied)

Electrical

- Mains 230V supply via easy-access consumer unit to sockets, fridge, microwave oven, heater, water heater and battery charger/transformer
- 25amp charger/transformer for leisure batteries
- 100 amp-hour (Dir 2006/66/EC) leisure battery in underfloor compartment, Space for 2nd battery except 424, (AGM battery under front driver's seat on 424) (2nd battery not supplied)
- 230V chrome sockets (model specific)
- Easy to use 12V control panel over doorway with touch - Vehicle/Leisure battery selection and display of:
- Tank heaters Tank levels
- Vehicle and leisure battery state

- Enhanced ultra low energy lighting system;
- Dimmable LED spotlights
- Over-locker LED ambient lighting
- Low-level night lights (operable when travelling) - Adjustable LED cab reading lights
- · Power supply for satellite dish installation
- · 25 metre mains hook-up cable
- . TV station with flatscreen bracket 230V, 12V supply and co-ax link to outside connector
- Wiring prepared for roof mounted solar panel installation

Options

- Comfort-Matic automatic gearbox with Fiat Euro 5+ 130bhp, 2.3 litre engine (only available in conjunction with Lux Pack)
- Special value Lux Pack with:
- Cab air-conditioning
- Cruise control
- New Status 550 TV aerial
- 'Impala' stain resistant, easy-clean fabric Top chest for rear lounge in 462 & 496
- 01. New Generation Fiat
- chassis cab 02. New Daytime LED running
- 03. New Streamlined low profile look with wider, lower body shell. panoramic opening sunroof and full length roll
- out awning 04. New 16" wheels with full trims

06. New Reversing camera

08. New Dashboard design

with fully integrated

factory-fit Radio/MP3

player with Bluetooth,

backrest, better side

support and improved

operated drop down bed

in 424 & 496 models with

switch-off timing

better reception

seat comfort

3 positions

10. New Electronically

07. Status 550 TV aerial

(Lux Pack)

- 05. New Exclusive LED rear in 412 & 424) light clusters
 - 14. Ultra low energy lighting with LED over-locker ambient lighting, LED spot and down lighters, low level night lights and adjustable LED cab reading lights
- adjustable up to 3 hours and mirror antenna for wall pockets 16. Exclusive 'Duvalay
- 09. New Captains chairs with Duvalite' fixed bed integrated headrest, wider mattress with lightweight memory fibre technology - hypoallergenic, excellent pressure relief, dustmite resistant and 100% recyclable

- 11. Winter Pack fitted as standard with: - Fresh and waste water
- tank heaters Under floor Waste pipe insulation
- Fridge vent covers 2. Dual fuel heating with Truma Combi 6 1.8kW electric/6kW gas/5.8kW combined with new digital control (Combi 4
- 13. New Omnivent, three speed two way roof fan
- 15. New Upholstered map/































All Swift Group coachbuilt motorhomes come with a market leading 10 year bodyshell integrity warranty which is backed by Swift Group to give you extra peace of mind.

They are also NCC and European Whole Vehicle Type approved, which means they have been built to comply with strict weight, dimension and safety regulations.









WWW.SWIFTTV.CO.UK

See product videos · developments and interviews at swifttv.co.uk

EXCLUSIVE TO SWIFT GROUP

















Unique memory fibre technology that provides lightweight luxury, temperature harmony & supreme comfort

Exclusive to the Swift Group is the fitting of a 'Duvalay Duvalite' mattress in fixed bed layouts. Brought to recognition on Dragon's Den and now backed by Hilary Devey, the 'Duvalay Duvalite' is a new innovative mattress made with lightweight memory fibre technology.

This hypoallergenic fibre remains as comfortable as memory foam but has many other benefits. Helping eliminate heat retention it gives superior temperature harmony, excellent pressure relief and is durable and resilient. It is resistant to dust-mites and is 100% recyclable. Being ultra light weight it also contributes to significant weight savings.



'Impala'is a luxury upholstery fabric that combines a soft velvet

feel with outstanding cleaning

results and exceptional durability.

'Impala' is available as an option

on Bessacarr models.















TRACKER Retrieve has been chosen exclusively by Swift Group since 2013 to be fitted to all its motorhomes as one of the most effective tracking systems available. With 20 years' experience it is the only vehicle tracking company supported by all UK police forces, therefore providing unrivalled protection. Powered by its own battery it is ideal while the vehicle is in use or in storage.

All TRACKER's stolen vehicle recovery (SVR) solutions use Very High Frequency (VHF) technology which offers the ultimate level of security, enabling police to locate stolen motorhomes even when they are concealed in containers, lock-ups, underground car parks or shipped abroad. Its technology is used by all police forces in the UK, confirming the power of TRACKER's SVR solutions.



Glamour Shield is the UK's official provider of Supagard™ paint and fabric protection solutions to the leisure vehicle industry and the only provider recommended by Swift Group.

Supagard™ professional paint sealant has been professionally applied to vehicles for over 20 years and is guaranteed to protect your motorhome's exterior from acid rain, UV rays, atmospheric pollutants, road salt and other causes of exterior fading and degradation.

Supagard™ InteriorGuard prevents spills of coffee, soft drinks, juices and other liquids from permanently staining your fabrics and carpets, protecting your interior against those occasional mishaps.

Supagard™ is only available as an optional extra. Ask your dealer for details.