

0

90

ų

(E)

The 2003 Collection of Luxury Motorhomes



21 years of progress and innovation

When the late Bill Boasman built his first motorhome in 1982, he can scarcely have realised that, two decades later, the company he had founded would be the premier constructor of luxury motorhomes in the UK. In those early days the product was sold direct to the public, but even then the qualities built in to every Auto-Trail model brought growth to the company, and within five years, new, larger premises at Immingham were acquired.

Soon a network of dealers were established for the Auto-Trail products, and the reputation of the margue for quality and comfort increased hand in hand with growth in sales. It was during the 1980s, too, that the marque became distinguished by model names taken from tribes of North American Indians, symbolising the way that Auto-Trail motorhomes bestow freedom to roam with their owners – though in luxury conditions that the Native Americans could never have imagined. Names like Arapaho, Mohican, Scout and Cheyenne have since become legendary in the world of motor caravanning.

In the early days, methods of manufacture were far simpler than the sophisticated operations of today, bodies could be fitted to many light commercial chassis. Volkswagen, Bedford, Ford and Peugeot were just some of the makes used, but it was with Mercedes-Benz that the Auto-Trail name was to become especially associated, in recent years both the popular Fiat Ducato and the world famous Mercedes-Benz Euro Sprinter are the specialist base vehicles chosen to satisfy today's motorhome owner.

Throughout the 1990's sales continued to increase, new models where introduced, new designs and methods where employed, it was clear to see that Auto-Trail where quickly becoming one of the most popular ranges of leisure vehicles in the UK.

In 1998 Auto-Trail formed a partnership with Italy's largest manufacturer of motorhomes, Caravan International. CI, as it is now better known, is part of the



With a number of manufacturing plants in France, Italy and the UK, Trigano are one of the largest manufacturers of motorhomes, holiday homes, touring caravans and camping trailers in Europe, as well as making many thousands of tents and the well known Trio awnings.

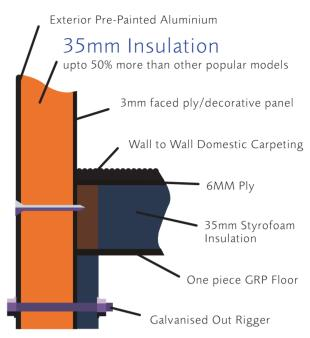
With the additional resources that the Trigano Group backing can provide, Auto-Trail has gone from strength to strength. Its reputation for quality in build and materials has been matched with innovative designs tailored to the needs of the twentyfirst century motorhome owner and a range of models to suit almost every personal requirement has been developed.

Throughout the 2002 season, demand for Auto-Trail products reached new heights, as customers recognized the merits of the finest company product range to date. During the year the company relocated to a brand new, purpose-built production plant on the prestigious Europarc development, situated just outside Grimsby in North East

Lincolnshire. Here some 110 people are currently employed in a facility specially designed for leisure vehicle production, with state of the art machinery to implement production processes never seen before within this



Compare Auto-Trail's level of insulation with it's competition



sector of the industry. GRP mouldings, furniture production and bonding processes are all at the cutting edge of technology, and the new factory will take the 2003 Auto-Trail range to fresh heights of quality and reliability as the brand celebrates its 21st anniversary.

With scope for substantial further increase in production over the next few years and a design team widely regarded as the most talented in the industry, Auto-Trail is committed to further strengthening its position as unquestioned market leader in the manufacture of luxury motorhomes within the UK.

The new purpose-built production plant, opened by HRH The Duke of Kent, KG in April 2002



There is an Auto-Trail model for every stage of your life. Whether you have a growing family,

whether you are still hard at work but long for those getaway breaks, or are retired and free to roam at will, you will find the perfect travel companion within the Auto-Trail portfolio.



The 2003 range includes:

Three Tracker models

Real living space and full motorhome facilities contained within the size of a camper.

Three Apache models

Auto-Trail quality with a dash of continental style – and at budget-beating prices.

Seven Cheyenne models

Our market leading mid-range with layouts tailored to the tastes and requirements of today's motorhomer – all with a choice of Hi or Lo-line styling and Fiat or Mercedes chassis.

Six Frontier models

For owners who are free to choose the very best. Luxury and superb equipment is matched by a choice embracing Fiat and Mercedes chassis, (with automatic option on Mercedes), three powerful engines from 127 to 156 bhp and our all new aerodynamic styling in Hi or Lo-line forms. To make our 21st year extra special, we've put together an optional 'SE' pack that is available on every one of our 2003 models and offers an outstanding package of extras at a veryspecial anniversary price.

The 'SE' pack includes:

• Recessed awning

(See page 27 for full size details)

- Colour coded front bumper
- Exterior hot and cold shower
- Front low level driving lights (Fiat)
- Additional front driving lights (Mercedes)
- Electrically operated entrance step
- Twin reversing distance sensors
- Omnivent, 12V fan assisted ventilator
- Dual fuel cooker (3 x gas burner, 1 x electric hob – std on Frontier)
- External gas BBQ point
- Distinctive 'SE' decals
- Special edition "Auto-Trail" umbrella

Current SE pack special prices:* **£599 inc. VAT** (excluding Chieftain and Arapaho)

£749 inc. VAT (Chieftain and Arapaho)



Distinctive 'SE' decals and recessed awning



Colour coded front bumper



Dual fuel cooker



Omnivent



Exterior Shower



External Gas BBQ point

Compact, versatile and friendly

Life is full of fresh experiences; discover them for yourself in the compact and affordable Tracker. This best-seller is the first choice for couples who want to combine living space with the convenience of a motorhome that is at home in any car park. Three layouts suit different preferences – and Trackers have the handsome good looks that add style to any driveway. When we first conceived our compact motorhome we didn't merely rely on a smaller version of an existing layout. Our design team had the brief to give freedom-seeking couples the ideal balance between modest size for ease of parking and manoeuvring, and real interior space for living and relaxing. The results have been acclaimed, establishing a new class of camper-sized motorhome.

The innovative **Tracker EK** model provides a superbly cook-friendly kitchen with loads of storage space, along with a comfortable, sociable forward lounge where owners can relax – and entertain friends.

Tracker CK features an intimate rear lounge that converts to a double bedroom in seconds.



Tracker EKS, A brand new model with end-kitchen, separate shower and forward lounge will appear in Spring 2003.



Tracker CK Kitchen and Cab



Luxury Knightsbridge Upholstery

The Tracker Range

TRACKER **EK** - 5.73m (18'9")overall length TRACKER **CK** - 5.73m (18'9")overall length TRACKER **EKS** - 5.89m (19'3")overall length

Tracker – a new class of camper-sized motorhome

Ducato power

All Trackers are built on the latest chassis-cab to come from Fiat, with car-like cab appointments. These include an adjustable steering column, CD/stereo radio, adjustable map holder, cup holders and improved comfort seats fully upholstered to match the interior, (swivelling passenger seat in the case of Tracker EK and EKS). The new gearbox has an ergonomic dash-mounted shift, and power-assisted steering with a choice of high-torque 2.0 litre common-rail diesel engines which puts the driver in charge, whether manoeuvering in a supermarket carpark or accelerating up the motorway.

Auto-Trail quality throughout

We also determined that small size would not mean flimsy construction or basic facilities. Tracker models have the same rugged construction and the same grades and thicknesses of cladding and insulation as our renowned larger coachbuilts. Solid plywood furniture with hardwood framed doors lends a feeling of class and durability – and this is reinforced by a fine décor with quality fabrics and comfortable reflex foam seating. For 2003 we have introduced a one-piece GRP underfloor to provide maximum protection from road spray and salt, and at the rear there is a new GRP storage area for the leisure battery and spare wheel.



Tracker EK Kitchen

Good things come in small packages

Completing a total package for luxury touring, all models have a comprehensive equipment specification which includes pleated nightblinds, mains lighting with a dimmer switch, concealed 12 volt lighting over the lockers, and TV aerial and booster. A Heki 2 skylight is built-in as standard for 2003. In the kitchen, a full cooker with spark ignition and a generous 90 litre fridge with full width freezer make preparing meals on-board a pleasure. Single lever mixer taps are also new for 2003, as is our electrical management system with digital information panel. Modern, fully fitted washrooms incorporate a shower and cassette toilet. Extra storage for towels is another feature added for 2003.

Tracker – the friend of the family

Tracker is the perfect answer for single-vehicle households who like to roam. Nip into town, take it to the office or take to the hills. Versatile, easy-to-drive Tracker is the Ultimate Multipurpose Vehicle.


A recent major comparison test in Motor Caravan Magazine summed up Tracker:

The latest Tracker achieves a balance that is rare within a small motorhome: a living space in which it is pleasant to relax, stress-free sleeping accommodation and an on-board kitchen that's a cook's delight – all within a handsome vehicle of wieldy proportions. Add to this well-planned storage, topnotch build quality and attractive, solid furnishings and you have, as our discerning panellists recognised, a versatile, practical little motorhome with a winning formula.

(Motor Caravan Magazine, August 2002)



Tracker CK Exterior





Apache - way out in front in design and style

We believe no other entry-level range comes close. Look deeper into the innovative Apache layouts and designs:

Apache 600. A perfect introduction to Auto-Trail style. The proven end-kitchen layout is matched with sleeping spaces for four – all at a really affordable price. **Apache 650**. Our innovative design offers the best of all worlds, with comfortable 'L' seating in the lounge, a magnificent, feature-packed kitchen and a spacious, continental-style washroom with its own shower area.

Apache 700. Built on the Maxi 3850 kg chassis. A family model par excellence. With sleeping space for six, separate dining area and roomy rear lounge with wrapround seating.

Apache – Auto-Trail quality at everyday prices



Apache 700 Exterior



Apache 600 Cab and dinette, with Chelsea Luxury upholstry



Apache 700 Shower

The Apache Range

APACHE **600** - 6.07m (19'11") overall length APACHE **650** - 6.63m (21'9")overall length APACHE **700** - 7.09m (23'3")overall length









Apache – breaking new ground in value

A whole new wave of enthusiastic owners greeted our Apache models when they were launched last year. For the first time Auto-Trail quality and style was available at budget-conscious prices – yet without compromise to our market-leading standards of build.

Construction of Apache models uses the same gauge and quality of materials that make all Auto-Trail motorhomes an investment to enjoy. Bonded walls are a full 40mm thick, leading the UK industry for insulation. For 2003, a new onepiece GRP underfloor protects living quarters from damp and dirt, while the whole body is mounted on rubber blocks to reduce vibration on the road.

Proven power

The three Apache models are all built on the latest Fiat Ducato chassis for long life and predictable road-holding. Powered by new common-rail diesel engines, the Ducato has car-like features which make driving a pleasure, including the faciamounted gearshift, adjustable steering column and convenient map holder. Apache 650 and 700 additionally gain central locking, electric cab windows and electric driving mirrors.

That continental touch

For 2003 an overhead panoramic skylight is added to the large, double glazed windows to enhance the welcoming interior. Curving, post-formed furniture is both elegant and practical – and like all Auto-Trails, it is of solid ply construction for maximun strength and long life. New textured Chelsea chenille fabric in beige and midnight blue upholstery for your comfort on tour and

completely revised lighting makes the living space as pleasant by night as it is by day. Blue carpet and curtains, and brushed stainless trim details round off a décor that is right at the heart of clean-lined,






Appache 650 kitchen

Beyond expectations

Just as the furnishings are comfortable and stylish, there is little of the everyday about Apache's standard equipment. Touring essentials like gas or electric heating for hot water and a full set of night blinds and flyscreens are standard in all models, and all models even get blown air central heating. Apache chefs are free to cook up a storm with a full domesticstyle cooker complete with electronic ignition and a generous 90 litre fridge with full width freezer. As elsewhere in Apache, sensible storage has been designed to keep everything at hand.

As you would expect in motorhomes with a continental influence, washrooms are bright and superior, with thoughtful storage for toiletries, well lit make-up mirrors and electric-



Cheyenne 2003 added quality, added value, added style

Acclaimed by owners and press alike, Auto-Trail Cheyenne models have established a new benchmark for mid-market motorhomes. Layouts designed around the preferences of today's motorhomers allied to highly specified bodywork and superbly equipped interiors have brought about soaring sales over recent years. For 2003, Auto-Trail's 21st anniversary year, this market-leading range advances yet again in terms of technology and user specification.

'Aerodome' styling

A distinctive new bodystyle features advanced, aerodynamic styling with a unique 'aerodome' at the forward end. For the first time 2003 Cheyennes offer a choice of Hi-line versions with overcab sleeping area, or Lo-line versions with overcab storage throughout the range. Both utilise a single-piece GRP roof.

Also new for 2003, the body width is increased by 86mm (3.5 inches), to allow greater internal living space, and all Cheyenne bodies are fitted with a complete GRP underfloor for protection and mounted to the chassis on rubber blocks to minimise vibration and harshness on the road. In addition to the choice of a Hi-line (with a double bed over the cab) or







Chevenne 635



Cheyenne Exterior

Cheyenne 634 L

Lo-line version (with sleek lines and an above cab storage area), every Cheyenne model may be specified with either the latest Fiat Ducato chassis powered by 2.8 litre JTD turbo diesel engine, or the very latest Mercedes-Benz EuroSprinter with a choice of 129 or 156 bhp common rail diesel power units. 6 Speed Automatic transmission is also available as a special order on the Mercedes models

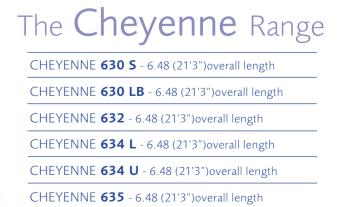
Extra storage

Storage capacity is of importance to every user, and the new Cheyennes incorporate a range of extra facilities. All models

have an exterior hatch, many to allow access to the underbed storage space, while redesigned gas lockers now hold two 13 kilo cylinders, and feature 'keyless' opening by means of an internal release lever. A new GRP storage area at the rear holds the leisure battery and spare wheel, while the Cheyenne 635 features a spacious off side exterior vertical 'ski' locker.



Luxury Mayfair upholstery



CHEYENNE 696 G - 7.26 (23'9")overall length



Cheyenne, 632



Fiat cab and dashboard

"Ketless" Gas Cylinder Storge Locker



Open the new door with its burstproof lock and integral flyscreen to discover that every aspect of modern living is built in to the latest Cheyennes. Luxury upholstery in 'Mayfair' patterned chenille welcomes you to a décor that is at the same time relaxing yet contemporary. Controllable central heating with blown air distribution caters for comfort on chilly nights while the standard Heki skylight brightens living quarters by day. Concealed lighting, a TV aerial and booster and surroundsound four speaker CD/stereo radio system all contribute to a pleasing atmosphere and to your enjoyment. The digital readout panel allied to the new electrical management system keeps you informed.

Cooking is a pleasure rather than a chore in the well equipped Cheyennes. A domestic-style cooker and fridge with full width freezer round out the galley, and for 2003 our new inset sink features a removable cover that can be repositioned to supply additional work surface.

The choice is yours

Cheyenne Exterior

Established forward lounge models 630S and 630LB feature a new, continental-style bathroom for 2003 with additional storage space and a dedicated shower, while latest versions of the popular rear lounge 634s and rear washroom 635 embrace the improvements applied throughout the range. For the first time the Cheyenne range includes two new models both featuring a permanent double beds, the all new 632, with a corner washroom, and the top of the range 696G, with a double bed above a massive garage for optimum storage, the 696G utilizes the Maxi (3850kg) chassis.





....

Cheyenne plate rack

Cheyenne 632







Cheyenne 12V management system

Frontier – when you can choose the very best

You don't accept compromises – and nor do we. When you've earned the right to choose the ultimate in motorhomes you will find the model you've set your heart on in the Frontier range. Designed from the ground up using materials of unstinting quality, at the heart of every Frontier lies our quest for something special.:



ler

Anthe the water



20000



Dakota Interior

電



Twin Locker Storage



External Locker



90 Litre Fridge



"Keyless" Gas Cylinder Storge Locker

The **Frontier** Range

FRONTIER Dakota - 7.33m(24'0") overall lengthFRONTIER Mohican - 7.33m(24'0") overall lengthFRONTIER Scout - 7.33m(24'0") overall lengthFRONTIER Arapaho - 8.37m(27'5") overall lengthFRONTIER Chieftain - 8.37m(27'5") overall lengthFRONTIER Chieftain G - 8.37m(27'5") overall length



Special in our style, with spacious, wider bodies featuring wind-cheating Aerodome profiles, distinctive two-tone colour scheme, spoiler with high level brake light and the very latest LED rear lamp clusters. Special is our unique range of chassis options.

Choose the latest Fiat Ducato with all-round disc brakes, adjustable steering column and comfort seats. Electric windows, electric door mirrors and central locking are standard, along with the respected 127 bhp 2.8JTD engine. For affordable luxury, select your Frontier on the Fiat Ducato Maxi/AL-KO combination with dual floor technology providing total winterisation and the benefits of independent rear suspension from the lowered chassis.

On the Dakota, Mohican and Scout models,

choose the unrivalled engineering of Mercedes-Benz in the latest EuroSprinter. The enhanced traction of rear wheel drive is matched with a supple ride secured by special Camping Car suspension and a choice of either 129 or 156 bhp common rail diesel engines – each with a 6 speed automatic gearbox option

Special in our materials, with heavy duty two-tone alloy cladding and single-section GRP roofs. Frontier models feature class-leading insulation values, with 40 mm thick sidewalls, laminated roofs and 45 mm thick floors on a complete GRP underfloor for protection and rubber mounting blocks to minimise vibration.

Special in our furniture design: elegant hardwood door frames utilise only seasoned timber, and Auto-Trail furniture is it solid plywood for robustness and long life. Designed by computer for ultimate precision, assembled and finished by craftsmen, your Frontier is styled to please the eye, designed to be practical, strong and built to last.

Special in attention to storage. Every 2003 Frontier has an easy access spare wheel housing at the rear, large side underfloor locker and rear GRP storage compartment. Our new gas locker has the security of an internal door release, and will hold 2 x 13 kilo cylinders. Mohican also has a vertical 'ski' storage compartment on the offside. Inside we've added under-locker storage cupboards and made sure you always have a convenient shelf or rack to hand for those personal essentials.

Special in appointments that create the ultimate in comfort. Concealed and dimmable lighting gives your lounge an exclusive home-from-home atmosphere. Distinctive décor announces that this is class accommodation with a human touch. Our new electrical management system incorporates a timer to control the blown air central heating and the lighting perfect for a warm welcome home - and of course there's a surround-sound CD/radio system as well as a television aerial. Kitchens are ergonomically designed for ease of use, with purpose-built cupboard space, cookers with spark ignition and the economy factor of an electric

hot plate as well as three gas rings. Single lever domestic taps are used throughout.

Special in our attention to detail. Our new inset kitchen sink has a removable cover that relocates to provide extra work surface. Ventilation boards behind seats add comfort and even-out warm air distribution. Washrooms are so much more than the bare essentials, with heated towel rails and well lit mirrors perfectly placed for adjustments to hair and make-up. Wherever possible, entrance doorways have the convenience of a sturdy grab handle and a courtesy light.

Names like Scout, Mohican, Chieftain and Arapaho are respected and admired among connoisseurs everywhere. These are now joined by the latest fixed bed designs in the acclaimed Dakota.







Dakota kitchen and sleeping area

Luxury Kensington upholstry



Mercedes-Benz cab and dashboard

CHASSIS INFORMATION AND SPECIFICATIONS

Auto Trail

CHASSIS CAB TYPE	FIAT DUCATO	FIAT DUCATO	FIAT DUCATO	FIAT DUCATO	FIAT DUCATO with ALKO CHASSIS single rear axle or twin rear axle	MERCEDES BENZ EUROSPRINTER available as 313 or 316 version
2003 AUTO-TRAIL MODELS	Tracker EK Tracker CK Tracker EKS	Apache 600	Apache 650 Cheyenne 630S Cheyenne 630LB Cheyenne 632 Cheyenne 634L Cheyenne 634U Cheyenne 635	Apache 700 Cheyenne 696G	Dakota (single) Mohican (single) Scout (single) Arapaho (twin) Chieftain (twin) Chieftain G (twin)	Cheyenne 630 S (MWB) Cheyenne 630 LB (MWB) Cheyenne 632 (MWB) Cheyenne 634 L (MWB) Cheyenne 634 U (MWB) Cheyenne 635 (MWB) Cheyenne 696 G (LWB) Mohican (LWB) Scout (LWB) Dakota (LWB)
CHASSIS MODE	11	15	15	18 MAXI	18 MAXI	313 or 316
MAX.GROSS WEIGHT (KG)	3000	3400	3400	3850	3850 (S) / 4500 (T)	3800
OPTIONAL COST 3850 KG MAXI CHASSIS (45)kg	n/a	n/a	Special Order	Standard	YES - as above	as above
VERSION	MWB	MWB	LWB	XLWB	Al-Ko Super Lo-line	MWB or LWB
WHEEL BASE (MM)	3200	3200	3700	4050	4223(S) 4353(T)	MWB = 3350 LWB = 4025
MAX.GROSS TRAIN WEIGHT (Kgs)	5200	5200	5200	5200	5200(S) 5500(T)	6300
MAX FRONT AXLE LOADING (Kgs)	1600	1750	1750	1850	1850	1750
MAX. REAR AXLE LOADING (Kgs)	1650	1900	1900	2120	2120(S) / 2 x 1500(T)	2240
ENGINE SIZE	2.0ltr	2.0ltr	2.8ltr	2.8ltr	2.8ltr	313 = 2.2ltr 316 = 2.7ltr
ENGINE TYPE	Petrol/ Jtd Turbo-Diesel	Jtd Turbo Diesel	Jtd Turbo Diesel	Jtd Turbo Diesel	Jtd Turbo Diesel	Jtd Turbo Diesel
COMMON RAIL DIRECT INJECTION DIESEL	X/✔	1	1	1	1	1
INTERCOOLER	Х	Х	1	1	√	1
OUTPUT (BHP)	110/85	85	127	127	127	313 = 129 316 = 156
DRIVE	Front	Front	Front	Front	Front	Rear
MAX TORQUE (Nm) at RPM	168 / 192 3700 / 1900	192 1900	300 1800	300 1800	300 1800	313 = 300 / 316 = 330 1600-2400 / 1400-2400
NUMBER OF CYLINDERS	4 Cylinder	4 Cylinder	4 Cylinder	4 Cylinder	4 Cylinder	313 = 4 Cyl. 316 = 5 Cyl
FUEL TANK CAPACITY (LTR)	80	80	80	80	80	75
GEARBOX (No.Forward /Reverse)	5.1	5.1	5.1	5.1	5.1	5.1
SPRINTSHIFT 6 SPEED AUTOMATIC GEARBOX, WITH ABS BRAKING AND DRIVERS AIR BAG	Х	Х	Х	Х	Х	Optional
COMPRESSION RATIO	18:01	18:01	18:01	18:01	18:01	18:01
BRAKES - TYPE18:01	Disc	Disc	Disc	Disc	Disc	Disc
ABS BRAKING (5)kg	n/a	n/a	n/a	n/a	n/a (S) 🗸 (T)	0
TYRES	215/70R15C	215/70R15C	215/70R15C	215/75R16C	215/75R16C	225/70R15
HEAT INSOLATED GLASS	Х	Х	Х	Х	Х	\checkmark
CENTRAL LOCKING - TYPE	Х	Х	Кеу	Key	Кеу	Remote
ELECTRIC/MANUAL OPERATED WINDOWS	Manual	Manual	Electric	Electric	Electric	Electric
EXTENDED EXTERIOR MIRRORS	v	<i>√</i>		✓ ■		√
ADJUSTABLE EXTERIOR MIRRORS	Manual	Manual	Electric	Electric	Electric	Electric
HEATED EXTERIOR MIRRORS	X	X		1	1	1
CARPETED SEAT BOXES REMOVABLE CAB CARPET	1	<i>✓</i>	J		J J	
CLARION RDS STEREO RADIO WITH COMPACT DISC PLAYER	<i>J</i>	Optional	√ √*	√ *	J	1
FULLY ADJUSTABLE DRIVERS SEAT	1	1	1	1	1	1
FULLY ADJUSTABLE DRIVERS AND PASSENGERS 'AIR RIDE' COMFORT SEATS	X	X	X	X	X	1
FULLY UPHOLSTERED SEATS WITH MAP POCKETS	1	✓	1	1	1	1
FITTED ENGINE IMMOBILISER	1	1	1	1	1	1
FIRE EXTINGUISHER	1	1	1	1	1	✓
SAFETY WARNING TRIANGLE	Х	Х	Х	Х	Х	\checkmark
STORAGE POCKETS IN BOTH DOORS	1	1	1	1	1	1
TORCH	Х	Х	Х	Х	Х	✓
DIGITAL CLOCK	✓	✓	1	1	1	1
		V	Х	Х	Х	√
EXTERIOR TEMPERATURE INDICATOR	Х	Х				
EXTERIOR TEMPERATURE INDICATOR UP RATED SUSPENSION SYSTEM	X X	X	Х	Х	Х	1
			×	X ✓	× ✓	✓ X
UP RATED SUSPENSION SYSTEM CAMPING CAR SUSPENSION SYSTEM		X	X ✓ ✓*			✓ ×
UP RATED SUSPENSION SYSTEM CAMPING CAR SUSPENSION SYSTEM (Up rated springs and tyres)		X •	1	1	1	7 X 7 7

KEY TO TABLE :- 🗸 - Standard Equipment X - Not Available * Not Available on Apache models O - Optional Cost Items IMPORTANT: The fitting of optional extras reduce available payload. Optional extra weights (approx) are shown in red.

MORE EXTERIOR FEATURES

MORE EXTERIOR FEATO								Auto
Ist	Tracker Apache				Chey	ontier		
CHINE	EK CK EKS	600	650	700	630 S & LB 632 634 L & U	696 G	Dakota Mohican Scout	Arapaho Chieftain Chieftain C
More Chassis Choice					635			
Fiat Ducato 11 MWB, 2.0ltr Petrol or 2.0ltr JTD	1	n/a	n/a	n/a	n/a	n/a	n/a	n/a
Fiat Ducato 15 MWB, 2.0 ltr JTD	n/a	1	n/a	n/a	n/a	n/a	n/a	n/a
Fiat Ducato 15 LWB, 2.8 ltr JTD	n/a	n/a	1	n/a	1	n/a	n/a	n/a
Fiat Ducato 18 XLWB Maxi, 2.8 ltr JTD	n/a	n/a	n/a	1	n/a	\checkmark	n/a	n/a
Fiat Ducato 18 MAXI with AL-KO Chassis, 2.8 ltr JTD	n/a	n/a	n/a	n/a	n/a	n/a	√ (S)	✓ (T)
Mercedes-Benz 313 CDI MWB	n/a	n/a	n/a	n/a	1	n/a	n/a	n/a
Mercedes-Benz 313 CDI, LWB	n/a	n/a	n/a	n/a	n/a	1	1	n/a
Mercedes-Benz 316 Cdi, MWB	n/a	n/a	n/a	n/a	√ 	n/a ✓	n/a	n/a
Mercedes-Benz 316 Cdi LWB	n/a	n/a	n/a	n/a	n/a	✓	1	n/a
More Sleeping Choice								
Hi-Line available with overcab sleeping for 2 people.	n/a	1	1	1	1	1	1	1
Lo-Line available with overcab storage area	1	n/a	n/a	n/a	1	1	1	1
More Insulation & Strength								
Laminated Wall Construction (mm)	40	40	40	40	40	40	40	40
Laminated Floor Construction (mm)	42	42	42	42	42	42	42	42
Part Laminated Roof Construction	n/a	n/a	n/a	n/a	1	\checkmark	1	1
Full GRP underfloor protection	1	1	1	1	1	1	\checkmark	1
More Exterior Style & Features								
One Piece GRP Roof	√	n/a	n/a	n/a	√	1	1	1
One Piece GRP Rear Panel	√	n/a	n/a	n/a	√	1	1	1
GRP Side Skirts	\checkmark	1	1	1	1	\checkmark	\checkmark	1
Spare wheel access flap and rear storage area	√	n/a	n/a	n/a	1	\checkmark	√	1
Keyless' gas bottle locker, with internal release lever	n/a	n/a	n/a	n/a	1	1	1	1
Specially Colour Coded Front Bumper area	SE only	SE only	SE only	SE only	SE only	SE only	SE only	SE only-
Colour Coded Extrusions	1	1	1	1	1	1	1	1
Colour Coded Roof Rack and Ladder (20kg)	0	0	0	0	0	0	1	1
Optional Recessed Awning, size. (Std on 'SE' Models) (20/24/28/32/35kg	2.6	3	3.5	4	3.5	4	4	4.5
Distinctive 'Auto-Trail' exterior graphics	\checkmark	1	1	1	1	\checkmark	1	1
Special 'SE' Decals	SE only	SE only	SE only	SE only	SE only	SE only	SE only	SE only
More External Lighting & Safety								
Additional front driving lights (1kg)	SE only	SE only	SE only	SE only	SE only	SE only	SE only	SE only
Twin Reversing Distance Sensors (1kg)	SE only	SE only	SE only	SE only	SE only	SE only	SE only	SE only
Hi-level 3rd Brake Light	n/a	1	1	1	1	1	n/a	n/a
Roof Spoiler with Hi-level Brake light	1	n/a	n/a	n/a	n/a	n/a	1	1
Side Marker Lights	1	1	1	1	n/a	n/a	n/a	n/a
Front Marker Lights	1	n/a	n/a	n/a	1	1	1	1
Rear Marker Lights	n/a	n/a	n/a	n/a	1	1	1	1
Awning Light (1kg)	1	0	0	0	1	1	1	1
More 12v Power								
Leisure Battery(s) Total amps	85	85	85	85	85	85	170	170
	05	00	00	00	60	00	170	170
More Storage / Access								
Exterior access/storage locker	1	1	1	1	1	1	1	1
Rear GRP underfloor storage area	1	n/a	n/a	n/a	1	1	1	1
Side underfloor storage lockers	n/a	n/a	n/a	n/a	n/a	n/a	√ 	/
Exterior Gas Bottle Locker (Total Propane capacity, Kgs)	1x7 1x13	1x7 1x13	1x7 1x13	1x7 1x13	2 x 13	2 x 13	2x13	2x13
More On-Board Services								
Fresh/Waste Water Tank Capacity (Ltrs) FIAT	81/49	81/49	81/49	81/49	81/60	81/60	n/a	n/a
FIAT with Al-Ko Chassis	n/a	n/a	n/a	n/a	n/a	n/a	136 / 81	136 / 81
MERCEDES-BENZ	- /-	,		1		86/50	86/45	n/a
	n/a	n/a	n/a	n/a	86/50	00/00	00/45	
	n/a n/a	n/a n/a	n/a n/a	n/a n/a	86/50 n/a	n/a	√ √	1
Exterior 12v socket, with pump, alongside water inlet								1
Exterior 12v socket, with pump, alongside water inlet More Visibility and Ventilation								✓ n/a
Exterior 12v socket, with pump, alongside water inlet More Visibility and Ventilation Polyplastic Double Glazed windows with Flyscreens	n/a ✓	n/a ✓	n/a √	n/a √	n/a ✓	n/a ✓	✓ n/a	n/a
Exterior 12v socket, with pump, alongside water inlet More Visibility and Ventilation Polyplastic Double Glazed windows with Flyscreens Sietz Flush Fitted Double Galazed Windows with Flyscreens	n/a ✓ n/a	n/a ✓ n/a	n/a ✓ n/a	n/a ✓ n/a	n/a ✓ n/a	n/a ✓ n/a	√ n/a √	n/a ✓
Exterior 12v socket, with pump, alongside water inlet More Visibility and Ventilation Polyplastic Double Glazed windows with Flyscreens Sietz Flush Fitted Double Galazed Windows with Flyscreens Style of Internal Window Blinds (Plain / Pleated)	n/a ✓ n/a Pleated	n/a ✓ n/a Plain	n/a ✓ n/a Plain	n/a ✓ n/a Plain	n/a ✓ n/a Pleated	n/a ✓ n/a Pleated	√ n/a ✓ Pleated	n/a ✓ Pleated
Exterior 12v socket, with pump, alongside water inlet More Visibility and Ventilation Polyplastic Double Glazed windows with Flyscreens Sietz Flush Fitted Double Galazed Windows with Flyscreens Style of Internal Window Blinds (Plain / Pleated) Heki 2 Panoramic Roof Light - Push up. Plain Blind	n/a ✓ n/a Pleated ✓	n/a / n/a Plain /	n/a ✓ n/a Plain ✓	n/a ✓ n/a Plain ✓	n/a ✓ n/a Pleated ✓	n/a ✓ n/a Pleated ✓	√ n/a ✓ Pleated n/a	n/a ✓ Pleated n/a
Exterior 12v socket, with pump, alongside water inlet More Visibility and Ventilation Polyplastic Double Glazed windows with Flyscreens Sietz Flush Fitted Double Galazed Windows with Flyscreens Style of Internal Window Blinds (Plain / Pleated) Heki 2 Panoramic Roof Light - Push up. Plain Blind Heki 3 Panoramic Roof Light - Wind up. Pleated Blind (18kg)	n/a ✓ n/a Pleated ✓ O	n/a n/a Plain O	n/a ✓ n/a Plain ✓ O	n/a ✓ n/a Plain ✓ O	n/a n/a Pleated O	n/a ✓ n/a Pleated ✓ O	√ n/a ✓ Pleated n/a ✓	n/a ✓ Pleated n/a ✓
Exterior 12v socket, with pump, alongside water inlet More Visibility and Ventilation Polyplastic Double Glazed windows with Flyscreens Sietz Flush Fitted Double Galazed Windows with Flyscreens Style of Internal Window Blinds (Plain / Pleated) Heki 2 Panoramic Roof Light - Push up. Plain Blind Heki 3 Panoramic Roof Light - Wind up. Pleated Blind (18kg)	n/a ✓ n/a Pleated ✓	n/a / n/a Plain /	n/a ✓ n/a Plain ✓	n/a ✓ n/a Plain ✓	n/a ✓ n/a Pleated ✓	n/a ✓ n/a Pleated ✓	√ n/a ✓ Pleated n/a	n/a ✓ Pleated n/a
Exterior 12v socket, with pump, alongside water inlet More Visibility and Ventilation Polyplastic Double Glazed windows with Flyscreens Sietz Flush Fitted Double Galazed Windows with Flyscreens Style of Internal Window Blinds (Plain / Pleated) Heki 2 Panoramic Roof Light - Push up. Plain Blind Heki 3 Panoramic Roof Light - Wind up. Pleated Blind (18kg) Omnivent 12v fan assisted roof ventilator (3kg)	n/a ✓ n/a Pleated ✓ O	n/a n/a Plain O	n/a ✓ n/a Plain ✓ O	n/a ✓ n/a Plain ✓ O	n/a n/a Pleated O	n/a ✓ n/a Pleated ✓ O	√ n/a ✓ Pleated n/a ✓	n/a ✓ Pleated n/a ✓
Exterior 12v socket, with pump, alongside water inlet More Visibility and Ventilation Polyplastic Double Glazed windows with Flyscreens Sietz Flush Fitted Double Galazed Windows with Flyscreens Style of Internal Window Blinds (Plain / Pleated) Heki 2 Panoramic Roof Light - Push up. Plain Blind Heki 3 Panoramic Roof Light - Wind up. Pleated Blind (18kg) Omnivent 12v fan assisted roof ventilator (3kg) More Auto-Trail Special Features	n/a ✓ n/a Pleated ✓ O	n/a n/a Plain O	n/a ✓ n/a Plain ✓ O	n/a ✓ n/a Plain ✓ O	n/a n/a Pleated O	n/a ✓ n/a Pleated ✓ O	√ n/a ✓ Pleated n/a ✓	n/a ✓ Pleated n/a ✓
Exterior 12v socket, with pump, alongside water inlet More Visibility and Ventilation Polyplastic Double Glazed windows with Flyscreens Sietz Flush Fitted Double Galazed Windows with Flyscreens Style of Internal Window Blinds (Plain / Pleated) Heki 2 Panoramic Roof Light - Push up. Plain Blind Heki 3 Panoramic Roof Light - Wind up. Pleated Blind (18kg) Omnivent 12v fan assisted roof ventilator (3kg) More Auto-Trail Special Features Burst-proof Type Entrance door with Flyscreen Exterior Hot and Cold Shower unit (2kg)	n/a ✓ n/a Pleated ✓ O SE only	n/a / Plain O SE only	n/a ✓ Plain ✓ O SE only	n/a / n/a Plain O SE only	n/a / n/a Pleated / O SE only	n/a ✓ n/a Pleated ✓ O SE only	✓ n/a ✓ Pleated n/a ✓ SE only	n/a V Pleated n/a V SE only
Exterior 12v socket, with pump, alongside water inlet More Visibility and Ventilation Polyplastic Double Glazed windows with Flyscreens Sietz Flush Fitted Double Galazed Windows with Flyscreens Style of Internal Window Blinds (Plain / Pleated) Heki 2 Panoramic Roof Light - Push up. Plain Blind Heki 3 Panoramic Roof Light - Wind up. Pleated Blind (18kg) Omnivent 12v fan assisted roof ventilator (3kg) More Auto-Trail Special Features Burst-proof Type Entrance door with Flyscreen	n/a ✓ N/a Pleated ✓ O SE only	n/a / n/a Plain / O SE only /	n/a ✓ Plain ✓ O SE only	n/a / n/a Plain O SE only /	n/a ✓ N/a Pleated ✓ O SE only	n/a ✓ N/a Pleated ✓ O SE only	✓ n/a ✓ Pleated n/a ✓ SE only	n/a V Pleated n/a V SE only V
Exterior 12v socket, with pump, alongside water inlet More Visibility and Ventilation Polyplastic Double Glazed windows with Flyscreens Sietz Flush Fitted Double Galazed Windows with Flyscreens Style of Internal Window Blinds (Plain / Pleated) Heki 2 Panoramic Roof Light - Push up. Plain Blind Heki 3 Panoramic Roof Light - Wind up. Pleated Blind (18kg) Omnivent 12v fan assisted roof ventilator (3kg) More Auto-Trail Special Features Burst-proof Type Entrance door with Flyscreen Exterior Hot and Cold Shower unit (2kg)	n/a √ n/a Pleated √ O SE only SE only	n/a / n/a Plain / O SE only SE only	n/a √ Plain ✓ O SE only SE only	n/a / n/a Plain / O SE only SE only	n/a √ n/a Pleated √ O SE only SE only	n/a n/a Pleated SE only SE only	✓ n/a ✓ Pleated n/a ✓ SE only	n/a V Pleated n/a V SE only SE only
Exterior 12v socket, with pump, alongside water inlet More Visibility and Ventilation Polyplastic Double Glazed windows with Flyscreens Sietz Flush Fitted Double Galazed Windows with Flyscreens Style of Internal Window Blinds (Plain / Pleated) Heki 2 Panoramic Roof Light - Push up. Plain Blind Heki 3 Panoramic Roof Light - Wind up. Pleated Blind (18kg) Omnivent 12v fan assisted roof ventilator (3kg) More Auto-Trail Special Features Burst-proof Type Entrance door with Flyscreen Exterior Hot and Cold Shower unit (2kg) Waste bin in lower part of entrance door (2kg)	n/a √ n/a Pleated √ O SE only SE only SE only SE only	n/a √ n/a Plain √ O SE only SE only SE only SE only	n/a √ n/a Plain ✓ O SE only SE only SE only SE only	n/a ✓ N/a Plain ✓ O SE only SE only SE only SE only	n/a √ n/a Pleated √ O SE only SE only SE only SE only	n/a ✓ N/a Pleated ✓ O SE only SE only SE only SE only	✓ n/a ✓ Pleated n/a ✓ SE only SE only SE only	n/a V Pleated n/a V SE only SE only SE only SE only
Exterior 12v socket, with pump, alongside water inlet More Visibility and Ventilation Polyplastic Double Glazed windows with Flyscreens Sietz Flush Fitted Double Galazed Windows with Flyscreens Style of Internal Window Blinds (Plain / Pleated) Heki 2 Panoramic Roof Light - Push up. Plain Blind Heki 3 Panoramic Roof Light - Wind up. Pleated Blind (18kg) Omnivent 12v fan assisted roof ventilator (3kg) More Auto-Trail Special Features Burst-proof Type Entrance door with Flyscreen Exterior Hot and Cold Shower unit (2kg) Waste bin in lower part of entrance door (2kg) Electrically operated entrance step (3kg)	n/a √ n/a Pleated √ O SE only SE only SE only SE only SE only	n/a √ n/a Plain √ O SE only SE only SE only SE only SE only	n/a √ n/a Plain ✓ O SE only SE only SE only SE only SE only	n/a ✓ n/a Plain ✓ O SE only SE only SE only SE only SE only SE only	n/a √ n/a Pleated ✓ O SE only SE only SE only SE only SE only	n/a ✓ n/a Pleated ✓ O SE only SE only SE only SE only SE only SE only	✓ n/a ✓ Pleated n/a ✓ SE only SE only SE only SE only SE only	n/a V Pleated n/a V SE only SE only SE only SE only SE only SE only
Exterior 12v socket, with pump, alongside water inlet More Visibility and Ventilation Polyplastic Double Glazed windows with Flyscreens Sietz Flush Fitted Double Galazed Windows with Flyscreens Style of Internal Window Blinds (Plain / Pleated) Heki 2 Panoramic Roof Light - Push up. Plain Blind Heki 3 Panoramic Roof Light - Wind up. Pleated Blind (18kg) Omnivent 12v fan assisted roof ventilator (3kg) More Auto-Trail Special Features Burst-proof Type Entrance door with Flyscreen Exterior Hot and Cold Shower unit (2kg) Waste bin in lower part of entrance door (2kg) Electrically operated entrance step (3kg) External gas BBQ point (1kg)	n/a √ n/a Pleated √ O SE only SE only SE only SE only SE only SE only SE only	n/a √ n/a Plain √ O SE only SE only SE only SE only SE only SE only SE only	n/a √ n/a Plain ✓ O SE only SE only SE only SE only SE only SE only SE only	n/a √ n/a Plain √ O SE only SE only SE only SE only SE only SE only SE only SE only	n/a √ n/a Pleated ✓ O SE only SE only SE only SE only SE only SE only SE only	n/a √ n/a Pleated √ O SE only SE only SE only SE only SE only SE only SE only SE only	✓ n/a ✓ Pleated n/a ✓ SE only SE only SE only SE only SE only SE only SE only	n/a V Pleated n/a V SE only SE only SE only SE only SE only SE only SE only SE only
Exterior 12v socket, with pump, alongside water inlet More Visibility and Ventilation Polyplastic Double Glazed windows with Flyscreens Sietz Flush Fitted Double Galazed Windows with Flyscreens Style of Internal Window Blinds (Plain / Pleated) Heki 2 Panoramic Roof Light - Push up. Plain Blind Heki 3 Panoramic Roof Light - Wind up. Pleated Blind (18kg) Omnivent 12v fan assisted roof ventilator (3kg) More Auto-Trail Special Features Burst-proof Type Entrance door with Flyscreen Exterior Hot and Cold Shower unit (2kg) Waste bin in lower part of entrance door (2kg) Electrically operated entrance step (3kg) External gas BBQ point (1kg) Integral Moulded entrance step with removable mat	n/a √ n/a Pleated √ O SE only SE only S	n/a √ n/a Plain √ O SE only SE only SE only SE only SE only SE only SE only SE only SE only SE only	n/a n/a Plain ✓ O SE only SE only	n/a √ n/a Plain √ O SE only SE only SE only SE only SE only SE only SE only SE only SE only	n/a n/a Pleated ✓ O SE only SE only SE only SE only SE only SE only SE only SE only	n/a √ n/a Pleated √ O SE only SE only SE only SE only SE only SE only SE only SE only SE only	✓ n/a ✓ Pleated n/a ✓ SE only SE only SE only SE only SE only SE only SE only SE only SE only SE only	n/a V Pleated n/a V SE only SE only SE only SE only SE only SE only SE only SE only SE only SE only

Auto Trail

Not Available * Not Available on Apache models O - Optional Cost Items ce available payload. Optional extra weights (approx) are shown in red.

MORE INTERIOR FEATURES

MORE INTERIOR	FEATURES (Continued
---------------	------------	-----------

700

1

90

n/a

n/a

1

n/a

SE

n/a

n/a

1

1

n/a

1

n/a

n/a

0

1

n/a

0

12a

n/a 1

n/a

n/a

n/a

n/a

n/a

0

1

1

1 1

1 1

1 1 1

/ /

/ /

0

1

1

									Au	ισγ	γm	all						
		Tracker			Apache		Cheyenne						Frontier					
T	Ж	ХU	EKS	600	650	700	630S	630LB	632	634L	634U	635	696G	Dakota	Mohican	Scout	Arapaho	Chieftain
More Domestic Soft Furnishings																		
Knightsbridge luxury upholstery, with Green 'Layla' curtains / pelmets / tie backs and Green 'mistletoe' carpet		1			0			0						0				
Chelsea luxury upholstery, with Blue 'Layla' curtains / pelmets / tie backs and Blue 'moonlight' carpet		0			1			0							0			
Mayfair luxury upholstery, with Green 'Layla' curtains / pelmets, tiebacks and Green 'mistletoe' carpet		0		0			1						0					
Kensington luxury upholstery, with Blue 'Layla' curtains / pelmets, tiebacks and Blue 'moonlight' carpet		0			0			0										
Upholstered ventilation boards		n/a			n/a					1						1		
Scatter cushions (4) with 'suede look' trim		1			1		/						√					

More Style and Features

24

Inner feature curtains to wardrobe doors	1	1	1	n/a	n/a	n/a	1	1	1	1	1	1	1	1	1	~	1	1
Blinds and flyscreens to all opening conversion windows	✓ (✓ Pleated)	1	1	✓ (Plain)	1	1	1	1	✓ (Pleated)	1	1	1	1	1	✓ (Pleated)	1	1
Acer solid plywood interior furniture	1	1	1	1	1	1	1	1	1	1	1	1	1	1	1	1	1	1
Hardwood framed furniture doors	1	1	1	n/a	n/a	n/a	1	1	1	1	1	1	1	1	1	1	1	1
Hardwood edged heat resistant table tops and work surfaces	1	1	1	1	1	1	1	1	1	1	1	1	1	1	1	1	1	1
Metal 'rollerball' drawer runners	1	1	1	1	1	1	1	1	1	1	1	1	1	1	~	1	1	1
Access flap(s) to bedboxes	1	1	1	1	1	1	1	1	1	1	1	1	1	1	1	1	1	1
Swivel passenger seat base (20kg)	1	0	1	0	0	0	1	1	1	0	0	1	0	1	1	0	0	1
Swivel drivers seat base (not available on MB) (20kg)	0	0	0	0	0	0	0	0	0	0	0	0	0	0	0	0	0	0
Circular table with boom arm (8kg)	0	0	0	0	0	0	0	1	0	0	0	0	0	1	0	0	0	0
Table Supplied (Qty)	1	1	1	1	1	2	1	1	2	1	1	1	1	2	1	2	2	1
Rear Speakers (1kg)	0	0	0	0	0	0	1	1	1	1	1	1	1	1	1	1	1	1
Pressurised water system	1	1	1	1	1	1	1	1	1	1	1	1	1	1	1	1	1	1
Fresh / Waste water tank gauge (Analogue)	n/a	n/a	n/a	1	1	1	n/a	n/a	n/a	n/a	n/a	n/a	n/a	n/a	n/a	n/a	n/a	n/a
Fresh / Waste water tank read-out (Digital)	1	1	1	n/a	n/a	n/a	1	1	1	1	1	1	1	1	1	1	1	1
More Bathroom Features																		
Domestic bathroom taps and shower head	1	1	1	1	1	1	1	1	1	1	1	1	1	1	1	1	1	1
On/Off shower control	1	1	1	1	1	1	1	1	1	1	1	1	1	1	1	1	1	1
Combined (C) Separate (S)	С	С	S	С	S	S	S	S	С	С	С	S	S	С	S	С	S	S
'Duckboard' colour coded shower mat	1	1	1	1	1	1	1	1	1	1	1	1	1	1	1	1	1	1
12V Electric flush Thetford Toilet	1	1	1	1	1	1	1	1	1	1	1	1	1	~	1	1	1	1
Vanity storage cabinet	1	1	1	1	1	1	1	1	1	1	1	1	1	1	1	1	1	1
Hi-level towel storage compartment	Yes	Yes	n/a	n/a	n/a	n/a	n/a	n/a	n/a	n/a	n/a	n/a	n/a	n/a	n/a	n/a	n/a	n/a
More Kitchen Features																		
Domestic single lever mixer taps	1	1	1	1	1	1	1	1	1	1	1	1	1	1	1	1	1	1
Inset sink/drainer with flush fitting cover(s)	1	1	1	1	1	1	1	1	1	1	1	1	1	1	1	~	1	1
Sink covers which can act as shelves/worktops	1	1	1	n/a	n/a	n/a	1	1	1	1	1	1	1	~	1	~	1	1

MORE INTERIOR FEA	TU	RES	(Con	tinue	d)
		Tracke	1	Apac	
T	Ä	ХU	EKS	600	650
MorKitchen Features (Continued)					
Cutlery drawer	1	1	1	1	1
Electrolux gas/12v/230v fridge (Capacity in litres)	90	90	90	90	90
Electrolux 135 litre fridge/ freezer (21kg)	n/a	n/a	n/a	n/a	0
Roller shutter Hi-level storage unit, with adjacent 230v socket (ideal for microwave oven)	n/a	n/a	n/a	n/a	n/a
12v Under locker flourecent lighting	1	1	1	1	1
12v Cooker hood with extractor fan	n/a	n/a	n/a	n/a	n/a
Flush fitting 3 Burner, 1 x gas, 1 x 700w electric hob, full cooker and pan storage (Std on 'SE')"	SE	SE	SE	SE	SE
More Electrical Features					
Concealed 'aircraft type' over-locker lighting	1	1	1	n/a	n/a
Inner locker lighting	1	1	1	n/a	n/a
12v ceiling lighting	n/a	n/a	n/a	1	1
Illumilated entrance step area	1	1	1	1	1
12v Wardrobe courtesy light	Yes	Yes	Yes	n/a	n/a
Underlocker 12v reading lights	1	1	1	1	1
Illuminated cocktail cabinet	1	1	1	n/a	n/a
Low level 12v night light	n/a	n/a	n/a	n/a	n/a
TV Aerial, booster pack and 12v socket (4kg)	1	1	1	0	0
230v socket(s)	1	1	1	1	1
230v Mains lighting, with dimmer control switch	1	1	1	n/a	n/a
12v Rechargeable vacuum cleaner (2kg)	0	0	0	0	0
Heavy duty charger/transformer (amps)	16a	16a	16a	12a	12a
Engine Battery Condition Indicator (volts)	1	1	1	n/a	n/a
Leisure Battery Condition Indicator (volts)	1	1	1	1	1
Digital Clock with Alarm facilities	1	1	1	n/a	n/a
Event Timer facility	1	1	1	n/a	n/a
Battery charge/discharge digital readout (amps)	n/a	n/a	n/a	n/a	n/a
Digital outside tempreture guide	n/a	n/a	n/a	n/a	n/a
Digital inside tempreture guide	n/a	n/a	n/a	n/a	n/a

RCD unit

230v roof mounted air coditioning unit (39kg)

Truma 3Kw heating system with blown air

Truma 2 Kw electric blown air heating

Over Cab TV Locker (Lo line only) (5kg)

Flame Failure shut off valves to all gas appliances

More Safety Features Isolation Taps to all gas appliances

Entrance Door Grab Handle

Smoke Alarm

National Caravan Council approved

Compliance to all European Standards

Total number of 3 point seat belts (inc.driver)

Front offside dinnete with 2 extra 3 point seat belts (25kg) n/a n/a n/a Std O Std

1

0

1 1

1

1

1

1

1

0

1

1

1

1

/ /

1

0

1

J J J J J J

n/a n/a n/a n/a n/a

J J J J J J

1

1

1

1

1

2 2 2 4 2 4

1

0

1

1

1

1

1

								Au	to🎙	F Tr	ail
		Ch	eyenno	9							
630S	630LB	632	634L	634U	635	696G	Dakota	Mohican	Scout	Arapaho	Chieftain
√	1	1	1	1	1	1	1	1	1	1	1
90	90	90	90	90	90	90	90	90	90	135	135
n/a	n/a	n/a	n/a	n/a	0	n/a	n/a	0	n/a	1	1
1	1	1	1	1	1	1	1	n/a	1	1	1
1	1	1	1	1	1	1	1	1	1	1	1
n/a	1	1	1	1	1						
SE	1	1	1	1	1						
1	√ √	1	1	1	1	1	1	1	1	1	1
✓ n/a	✓ n/a										
11/a	11/a	11/a	11/a	11/a	11/a	∏/a	11/a	11/a	11/a	11/a	11/a
	1		1			1	1	1		1	1
1	1	1	1	1	1	1	1	1	1	1	1
1	1	1	1	1	1	1	1	1	1	1	1
n/a	1	1	1	1	1						
1	1	1	1	1	1	1	1	1	1	1	
1	1	1	1	1	1	1	1	1	1	1	1
1	1	1	1	1	1	1	1	1	1	1	~
0	0	0	0	0	0	0	1	1	1	1	1
16a	16a										
1	1	1	1	1	1	1	1	1	1	1	1
1	1	1	1	1	1	1	1	1	1	1	1
1	1	1	1	1	1	1	1	1	1	1	1
✓ n/a	J J	√ √	1	√ √	√ √						
n/a	v ./	v √	v ./	v	v √						
n/a	1										
1	1	1	1	1	1	1	1	1	1	1	1
0	0	0	0	0	0	0	0	0	0	0	0
1	1	1	1	1	1	1	1	1	1	1	✓
1	1	1	1	1	1	1	1	1	1	1	1
0	0	0	0	0	0	1	0	0	0	0	0
1	1	1	1	1	1	1	1	1	1	1	1
1	1	1	1	1	1	1	1	1	1	1	1
√ √	1	1	1	1	n/a ✓	1	1	n/a	1	1	√ √
✓ ✓	1	<i>J</i>	<i>J</i>	<i>J</i>	1	1	✓ ✓	√ √	√ √	1	<i>J</i>
✓ ✓	✓ ✓										
2	2	2	2	2	2	2	2	2	4	4	2
0	0	n/a	n/a	n/a	0	n/a	n/a	0	1	1	0